Technical sheet :

MRT 2660

VISION +



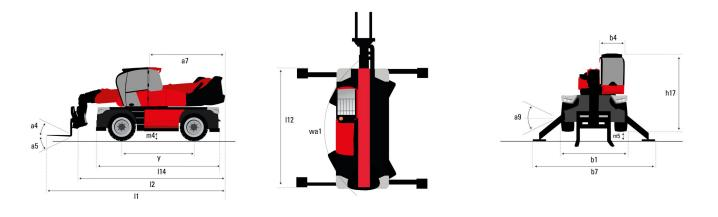


Capacities	
Max. capacity	
Max. lifting height	
Max. outreach	r1
Weight and dimensions	
Overall width	b1
Overall height	h17
Overall cab width	b4
Ground clearance	m4
Wheelbase	у
Tilt-up angle	a4
Tilt-down angle	a5
Turret rotation	
Overall weight	
Forks length / width / section	l / e / s
Wheels	
Standard tyres	
Drive wheels (front / rear)	
Steering mode	
Stabilisers	
Stabs Type	
Controls with stabs	
Engine	
Engine brand	
Engine norm	
Engine model	
I.C. Engine power rating / Power (kW)	
Max. torque / Engine rotation (min)	
Number of cylinders - Capacity of cylinders	
Engine cooling system	
Number of batteries / Battery / Batteries capacity	
Battery starting current	
Transmission	
Transmission type	
Gearbox / Number of gears (forward) / Number of gears (reverse)	
Max. travel speed	
Parking brake	
Service brake	
Hydraulics	
Hydraulic pump type	
Hydraulic flow	
Hydraulic Pressure	
Tank capacities	
Engine oil	
Hydraulic oil	
Fuel tank	
Diesel Exhaust fluid (AdBlue® type)	
Miscellaneous	
Steering wheels (front / rear)	
Controls	
Safety cab homologation	
Attachment recognition system (E-Reco)	

MF	RT 2660 - Created on November 22, 2021 at 8:01:02 AM UTC					
	Metric					
	6000 kg					
	-					
4	25.90 m					
r1	21.70 m					
51	2.50 m					
17	3.10 m					
04	0.96 m					
n4	0.36 m					
у	3.05 mm					
a4	12 °					
a5	112 °					
	360 °					
	18000 kg					
e / s	1200 mm x 100 mm x 60 mm					
	445/65 R22,5					
	2 / 2					
	2 wheel steer, 4 wheel steer, Crab mode					
	Telescopic Duplex					
	Stabs Commands Individual or Simultaneous					
	Yanmar					
	Stage V / Tier 4					
	4TN107FHT-6SMU1					
	156 Hp / 115 kW					
	602 Nm @ 1500 rpm					
	4 - 4567 cm ³					
	Water cooled					
	2 x 12 V / 120 Ah					
	(EN)850 A					
	(EN)830 A					
	Hydrostatic with Speedshift					
	Speedshift 2 / 2 40 km/h					
	Automatic negative parking brake					
	Oil-immersed multi-discs braking on front & rear axles					
	Load sensing pump					
	185 l/min					
	350 bar					
	13					
	260 I					
	270					
	24					
	2 / 2					
	2 Joysticks					
	ROPS - FOPS cab (level 2)					
	Standard					


Attachment recognition system (E-Reco)

MRT 2660 - Dimensional drawing




Other data		Metric
Overall length (with forks)	11	9.28 m
Length to face of forks	12	8.08 m
Length of frame	114	5.69 m
Wheelbase	у	3.05 mm
Ground clearance	m4	0.36 m
Counterweight offset (turret at 90°)	a7	3.50 m
Tilt-up angle	a4	12 °
Tilt-down angle	a5	112 °
Overall length at stabilisers	112	5.30 m
External turning radius (over tyres)	Wa1	4.22 m
Overall width	b1	2.50 m
Overall width with stabilisers extended	b7	578 m
Overall cab width	b4	0.96 m
Overall height	h17	3.10 m
Frame levelling corrector	a9	+/- 7 °
Ground clearance under front tires on stabilizers	m5	0.43 m

MRT 2660 - Load chart




Machine on lowered stabilisers with forks Metric


Machine on lowered stabilisers with 1500 kg jib Metric




Machine on lowered stabilisers with 365 kg platform Metric




Machine on lowered stabilisers with 1000 kg platform Metric



Machine on lowered stabilisers with 3D positive Metric

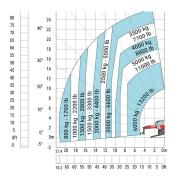


Machine on lowered stabilisers with 3D negative Metric

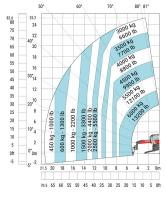


Machine on lowered stabilisers with hook 6000 kg (Metric)


	50	60*	70*	8	10° 81°
90					
85.6	26	N.I.I.	1.	-N-I-	1



Machine on lowered stabilisers with winch 6000 kg (Metric)



Machine on tyres with forks Metric





Siège Social 430 rue de l'Aubinière - 44150 Ancenis Cedex - France Tel: +33(0)2 40 09 10 11 - Fax: +33 (0)2 40 09 10 97 www.manitou.com



This brochure describes versions and configuration options for Manitou products which may be fitted with different equipment. The equipment described in this brochure may be standard, optional or not available depending on version. Manitou reserves the right to change the specifications shown and described at any time and without prior warning. The manufacturer is not liable for the specifications given. For more information, contact your Manitou dealer. Non-contractual document. Product descriptions may differ from actual products. List of specifications is not comprehensive. The logos and visual identity of the company are the property of Manitou and may not be used without authorisation. All rights reserved. The photos and diagrams contained in thisbrochure are provided for information only.

MANITOU BF SA - Limited company with board of directors - Share capital: 39,668,399 euros - 857 802 508 RCS Nantes